PRX715

15" TWO-WAY FULL-RANGE MAIN SYSTEM/FLOOR MONITOR

COMPACT. ULTRA-LIGHTWEIGHT SYSTEMS... PERFORMANCE YOU CAN TRUST

The PRX715 is the next step in the highly successful PRX Series and introduces the first use of JBL's patented Differential Drive® Technology with ferrite drivers. Differential Drive technology incorporates lower mass in the ferrite magnet for reduced weight while maximizing power amp efficiency for greater heat dissipation and increased power handling. Powering the PRX715 is a 1500 Watt high performance, exceptionally low distortion biamplification system engineered to deliver clean power with maximum headroom to efficiently deliver smooth high frequencies and rich, deep bass response even at very high sound power levels. Compact, ultra-lightweight, the PRX715 uses JBL's tour tested technology throughout so you can trust it to deliver a lifetime of reliable performance.

1500 WATT POWERED SPEAKER SYSTEM

47.5LB/21.6KG FOR EASY PORTABILITY



KEY FEATURES


HIGH PERFORMANCE DRIVERS •

37.5mm (1.5 in) Annular Polymer Diaphragm, Neodymium Magnet Compression Driver Resulting in Crystal Clear Highs and Sonic Accuracy. Wide coverage angles are achieved without compromise and harmonic distortion is minimized for maximum driver SPL without harshness.



LOW FREQUENCY •

JBL's Tour Tested Differential Drive™ technology provides better heat dissipation, lower power compression and higher dynamic range versus conventional single-coil designs resulting in better sound quality and higher SPL. In addition, PRX700 woofers use magnetically saturated pole-pieces and an aluminum shorting ring which significantly reduces nonlinear distortion.




AMPLIFICATION

Highly efficient Class-D amplification drives Maximum Sound Pressure Levels are the best indication of the performance of a powered speaker and all PRX700 Series excel in this critical specification. JBL's ability to maximize the speaker and amplifier performance guarantees ample power, accurate dynamics and sonic purity.



ROAD TOUGH CONSTRUCTION

Built from a combination of 25 mm (on the top and bottom for added rigidity) and 18 mm, strong, light-weight poplar plywood made structurally sound with tongue and groove joints. JBL's tour proven DuraFlex[™] finish, grilles from dent-resistant 16 gauge steel, and light-weight glass-filled nylon handles ensure strength and durability. All M10 suspension points are constructed from 14 gauge steel and have been tested with a yield-strength of 1000 lbs. each. A seriously rugged package that will withstand the brutality of constant road use.





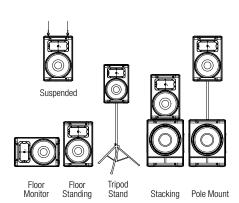


Hear the truth



COVERAGE

System coverage is 90° horizontal and 50° vertical with excellent coverage throughout the system's bandwidth. The sound is smooth and consistent without hotspots so control is optimized.



CONFIGURATIONS

The PRX700 Series is a platform technology with a range of models that integrate seamlessly for multiple system options that excel in challenging audio environments and loud volumes. The PRX715 delivers optimum performance for live music, music playback, DJ and speech, and as an exceptional light-duty installation speaker when hung by the built-in suspension points.

- · Single speaker on a stand for public address
- Full-range stereo set up with two top cabinets and a sub-woofer for live performance or DJ
- Multiple cabinets for a scalable, highly professional sound reinforcement system
- Suspend any of the top cabinets for use in commercial installations or Houses of Worship



INPUT PANEL

An integrated limiter circuit on the inputs quarantees signal integrity. System performance is optimized through the use of sophisticated Digital Signal Processing for EQ, crossover, amplifier control, and protection.

- DSP Input limiter circuit, crossover, dynamic limiting, component optimization, selectable system EQ
- XLR-1/4" combination mic/instrument inputs, RCA inputs, and XLR loop-through
- Easy to use mixing via selection switches on both the input and loop-thru

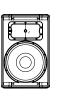
SPECIFICATION

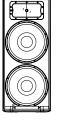






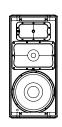




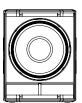


PRX725

Self powered 15",







PRX718XLF

PRX710

System Type:	Self powered 10", two-way, bass-reflex
Max SPL Output:	133 dB
Freq. Range (-10 dB):	50 Hz - 19.6 kHz
Freq. Response (±3 dB):	63.5 Hz - 18.5 kHz
Coverage Pattern:	100° x 60° nominal
Amplifier Design:	Class D
Power Rating:	1500 W (2 x 750)
Dimensions (mm): (H x W x D) (in):	498.7 x 335.6 x 322.3 19.63 x 13.21 x 12.69
Net Weight:	16.4 kg (36 lb)



PRX712	
Self powered	12",

two-way, bass-reflex	
135 dB	
44.8 Hz - 19.6 kHz	
55.7 Hz - 18.2 kHz	
90° x 50° nominal	
Class D	
1500 W (2 x 750)	
612.4 x 384.6 x 341.4 24.11x 15.14 x 13.44	
19.4 kg (42.5 lb)	

ГП	1//	IJ		
C∩lf	nowo	rod	15"	

two-way, bass-reflex	two-way, bass-reflex
136 dB	139 dB
42.9 Hz - 19.5 kHz	42 Hz - 18.5 kHz
58.1 Hz - 17.2 kHz	49 Hz - 17 kHz
90° x 50° nominal	90° x 50° nominal
Class D	Class D
1500 W (2 x 750)	1500 W (2 x 750)
714.4 x 445. x 358.7 28.13 x 17.52 x 14.12	1070.4 x 445 x 538 42.14 x 17.52 x 21.18
21.6 kg (47.5 lb)	37.19 kg (82 lb)

3.5 kHz
7 kHz
nominal
2 x 750)
445 x 538 7.52 x 21.18
82 lb)

PRX735

34.9 kg (77 lb)

Self powered 15", three-way, bass-reflex
136 dB
35 Hz - 20 kHz
42 Hz - 20 kHz
90° x 50° nominal
Class D
1500 W (2 x 750)
952.5 x 445 x 538 37.5 x 17.52 x 21.18

PRX715XLF

Self powered 15", bass-reflex	Self powered 18", bass-reflex
131 dB	134 dB
37 Hz - 113 Hz	30 Hz - 103 Hz
44 Hz - 91 Hz	35 Hz - 87 Hz
-	-
Class D	Class D
1500 W	1500 W
547.1 x 445 x 580 21.54 x 17.52 x 22.48	690.4 x 523.2 x 723.9 27.18 x 20.6 x 28.5
25.4 kg (56 lb)	36.8 kg (81 lb)