KEY FEATURES

- Fully rotatable asymmetrical horn for use in any cabinet position
- Externally switchable biamped or passive operation

General Product Description

The QRx-112/75 is a two-way, full-range loudspeaker system that incorporates a 12-inch woofer and a 3-inch voice coil compression driver on an asymmetrical 75-degree x 50-degree fully rotatable constant-directivity horn. In factory-delivered position the horn provides a 15-degree up/35-degree down vertical coverage pattern. The five-sided cabinet design allows this main PA system cabinet to easily conform to duties as a floor monitor or to be tucked tightly against a ceiling for low-profile applications. The fully rotatable horn means that regardless of cabinet position, pattern control is fully user-determined.

The QRx-112/75 is a good solution for small-to-medium size rooms as a main PA, providing optimized midrange reproduction for speech intelligibility and vocal clarity at moderate levels. As a floor monitor, the tight and clear midrange coupled to a large format HF diaphragm helps cut through stage rumble while delivering smooth reproduction. The asymmetrical horn can allow a single box to more adequately direct the high frequencies as needed, as well as streamline multicabinet arrays by extending horizontal coverage while minimizing overlapping and allowing tighter packs between the cabinets.

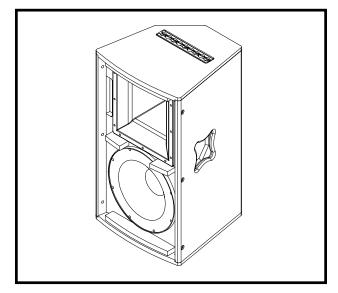
Architects' and Engineers' Specifications

The two-way, full-range loudspeaker system shall incorporate one 12-inch transducer with a cast aluminum basket as the LF component and one 3-inch diameter voice coil/diaphragm compression driver as the HF component. The compression driver shall be mounted on a 75-degree x 50-degree asymmetrical constant directivity horn with a factory-delivered positioning of 15-degrees up/35-degrees down/50-degrees horizontal configuration. The horn shall be constructed of a material and design so as to be capable, structurally, of supporting the HF driver without any internal braces or suspension, allowing a full 360-degree rotation of the horn. The enclosure shall be vented and tuned for optimum low-frequency extension. An internal passive filter network shall be included providing crossover filters or component bandpasses and nominal system voicing. The input panel shall incorporate two switches allowing external configuration between biamped or passive

QRx-112/75

Loudspeaker System





operation. Input connections shall be accommodated with two paralleled NL4 female Speakon $^{\circ}$ connectors.

Loudspeaker system frequency response shall be no less than 75 Hz to 15 kHz (-3 dB) measured on axis. The loudspeaker shall produce a sound pressure level (SPL) of 98 dB on axis at 1 meter with a power input of 1 watt and shall be capable of sustaining a full power, long term average output of 125 dB on axis at 1 meter. The full-range system with passive network engaged shall handle 300 watts of amplified power long-term in compliance with AES-EIA standards and have a nominal impedance of 8 ohms.

The loudspeaker enclosure shall be constructed of 13-ply void-free cross-grain-laminated Birch plywood. It shall be finished in black or white acrylic paint or available unfinished. It shall have five sides with the fifth side angle as such to provide stable and safe placement of the cabinet on its side for floor monitor applications. Handles

Speaker Description: ——

Part Number 301018-001		
LF Section & Components 12-inch woofer in vented enclosure		
HF Section & Components DH7 compression driver with 3-inch titanium diaphragm on asymmetric 75 x 50 horn		
System Configuration Two-way, full-range		
Powering Configuration Switchable passive or biamp		
Recommended Active High-Pass Frequency (12 dB/octave minimum) 45 Hz		
Recommended Active Crossover Frequency (24 dB/octave typical) 1500 Hz		
Passive Crossover Frequency		

Cabinet Type (shape)	Modified trapezoid	
Enclosure Materials	13-ply birch plywood	
	Black acrylic textured paint Two Neutrik [®] NL4	
Suspension Hardwa	reL-track top and bottom, Single-stud plate on back for pull up	
Grille	Powder-coated 16-GA steel	
Options		
WHI - white textured paint		
UN - unfinis	hed	
Accessories	SST-1 single stud rigging fitting (3 included)	

Electro-Voice®

shall be recessed within the sides of the enclosure and of such design to allow safe handling from any direction. There shall be a 1-3/8 diameter pole mounting socket located on the bottom of the cabinet. The top and bottom of the enclosure shall have L-track rigging installed and the rear shall have a pull-up point. Three single studded ancra fittings rated for overhead use shall be included with each loudspeaker system. Fittings shall include a tethered safety pin to ensure proper installation.

The two-way full-range loudspeaker system shall be the Electro-Voice model QRx-112/75.

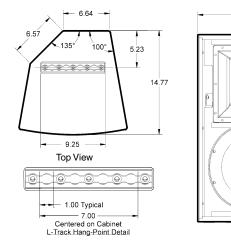
Speaker Characteristics:

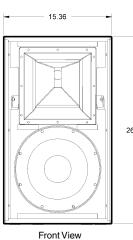
Frequency Response
- 3 dB 75 Hz - 15 kHz
- 10 dB 52 Hz - 18 kHz
Axial Sensitivity
SPL, 1 watt @ 1 m, Passive 98 dB
SPL, 1 watt @ 1 m, Biamp (LF/HF) 100/112 dB
Impedance
Passive
Biamp (LF/HF)
Power Handling
Passive - Long-Term EIA 300 watts
Short-term peak 1200 watts
Biamp - LF Long-Term EIA 300 watts
Short-term peak 1200 watts
Biamp - HF Long-Term AES 75 watts
Short-term peak 300 watts

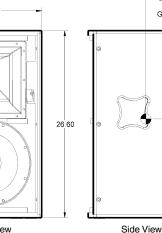
Calculated Maximum SPL Output	
Long-Term	125 dB
Peak	131 dB
Nominal Coverage Angle	
Horizontal (-6 dB)	75 Deg.
Vertical (-6 dB)	⊦15/-35 Deg.
Dimensions	
Height 26.60 in.	
Width at front 15.35 in.	. (389.9 mm)
Width at back 6.86 in.	. (174.2 mm)
Depth 16.02 in.	. (371.5 mm)
Trapezoid Angle 10 E	Deg. per side
Weights	
Net Weight	58 lb (26 kg)
Shipping Weight	

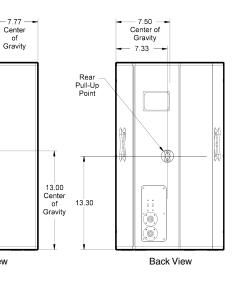
7.77

Cente of









(with grille removed)

Dimensions

USA 12000 Portland Ave South, Burnsville, MN 55337, Phone: 952-884-4051, Fax: 952-884-0043 Canada 705 Progress Avenue, Unit 46, Scarborough, Ontario, Canada, M1H2X1, Phone: 416-431-4975, 800-881-1685, Fax: 416-431-4588 Hirschberger Ring 45, D94315, Straubing, Germany, Phone: +49 9421-706 0, Fax: +49 9421-706 287 Germany France Parc de Courcerin, Allee Lech Walesa, Lognes, 77185 Marne la Vallee, France, Phone: +33 1 6480-0090, Fax: +33 1 6480-4538 Unit 23, Block C, Slough Business Park, Slough Avenue, Silverwater, N.S.W. 2128, Australia, Phone: +61 2-9648-3455, Fax: +61 2-9648-5585 Unit E & F, 21/F, Luk Hop Industrial Bidg., 8 Luk Hop St., San PO Kong, Kowloon, Hong Kong, Phone: +852-2351-3628, Fax: +852-2351-3329 Australia Hong Kong Japan 5-3-8 Funabashi, Setagaya-ku, Tokyo, 156-0055 Japan, Phone: +81 3-5316-5020, Fax: +81 3-5316-5031 3015A Ubi Rd 1,05-10, Kampong Ubi Industrial Estate, Singapore 408705,Phone: +65-746-8760, Fax: +65-746-1206 Av. Parque Chapultepec #66-201, Col. El Parque Edo. De Mexico 53390, Mexico, Phone: +52 5358-5434, Fax: +52 5358-5588 Singapore Mexico ιк 4, The Willows Centre, Willow Lane, Mitcham, Surrey CR4 4NX, UK, Phone: +44 181 640 9600, Fax: +44 181 646 7084 Hirschberger Ring 45, D94315, Straubing, Germany, Phone: +49 9421-706 0, Fax: 49 9421-706 287 12000 Portland Ave South, Burnsville, MN 55337, Phone: 952-887-7491, Fax: 952-887-9212 Africa,Mid-East Latin America

www.electrovoice.com • Telex Communications, Inc. • <u>www.telex.com</u>

© Telex Communications, Inc. 7/2001 Part Number 38109-985 Rev A



U.S.A. and Canada only For customer orders, contact the Customer Service department at 800/392-3497 Fax: 800/955-6831 For warranty repair or service information, contact the Service Benair department at 800/685-2606 For technical assistance, contact Technical Support at 866/78AUDIO Please refer to the Engineering Data Sheet for warranty information. Specifications subject to change without notice.